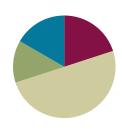
Lesson 3

Objective: Multiply and divide with familiar facts using a letter to represent the unknown.

Suggested Lesson Structure







Fluency Practice (12 minutes)

■ Familiar Facts 3.OA.4 (5 minutes) Multiply Using the Distributive Property 3.0A.5 (5 minutes) Make Ten 3.0A.5 (2 minutes)

Familiar Facts (5 minutes)

Materials: (S) Personal white board

Note: This fluency activity reviews the relationship between multiplication and division from Grade 3 Module 1 in anticipation of today's lesson.

T: (Write $5 \times 3 =$ ____.) Say the multiplication sentence.

S: $5 \times 3 = 15$.

T: (Write $5 \times 3 = 15$. To the right, write $15 \div 3 =$ ____.) On your personal white board, write the division sentence.

S: (Write $15 \div 3 = 5$.)

Repeat process for 4×3 and 7×2 .

T: (Write $\underline{} \times 2 = 10$.) Say the unknown factor.

S: 5.

T: (Write $10 \div 2 = \underline{\hspace{1cm}}$.) On your board, write the division sentence.

S: (Write $10 \div 2 = 5$.)



Lesson 3:

Multiply and divide with familiar facts using a letter to represent the unknown.



Repeat process for $\underline{} \times 3 = 6$ and $\underline{} \times 2 = 16$.

- T: (Write $20 = \underline{\hspace{1cm}} \times 10$.) Say the unknown factor.
- S: 2.
- T: (Write $20 \div 10 =$ ____.) On your board, write the division sentence.
- S: (Write $20 \div 10 = 2$.)

Repeat process for $18 = \times 3$ and $45 = \times 5$.

Multiply Using the Distributive Property (5 minutes)

Materials: (S) Personal white board

Note: This fluency activity reviews the n + 1 strategy from Lesson 2.

- T: (Project a 6×9 array, covering the sixth row of 9.) How many groups of 9 are there?
- S: 5.
- T: Let's find how many are in the array counting by fives. (Point as students count.)
- S: 5, 10, 15, 20, 25, 30, 35, 40, 45.
- T: Let's find how many are in the array counting by nines. (Point as students count.)
- S: 9, 18, 27, 36, 45.
- T: Write two multiplication sentences for this array.
- S: (Write $9 \times 5 = 45$ and $5 \times 9 = 45$.)
- T: (Reveal the sixth row of 9.) How many groups of 9 are there now?
- S: 6.
- T: Add 1 more group of 9 to 45. (Write 45 + 9 = _____.) On your board, write the addition sentence.
- S: (Write 45 + 9 = 54.)
- T: On your board, write two multiplication sentences for this array.
- S: (Write $9 \times 6 = 54$ and $6 \times 9 = 54$.)

Continue with the following suggested sequence: $5 \times 8 \rightarrow 6 \times 8$, $5 \times 7 \rightarrow 6 \times 7$, and $5 \times 6 \rightarrow 6 \times 6$.

Make Ten (2 minutes)

Note: This fluency activity prepares students for the skip-counting strategies used to multiply units of 6 and 7 in Lessons 4 and 5.

- T: I'll say a number between 0 and 10. You say the number that you add to it to make ten. 9.
- S: 1.

Continue with the following suggested sequence: 8, 7, 6, 5, 9, 1, 8, 2, 7, 3, 6, 4, 8, 4, 7, 3, 6, 1, 2, 5, and 9.



MULTIPLE MEANS OF REPRESENTATION:

Use color to customize the presentation of the Multiply Using the Distributive Property fluency activity. Using a different color for each row of 9 may help students count groups of 9. The various colors can additionally help students interpret each column of the array as fives.



Lesson 3:

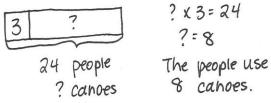
Multiply and divide with familiar facts using a letter to represent the unknown.

CC BY-NC-SA



Application Problem (8 minutes)

Twenty-four people line up to use the canoes at the park. Three people are assigned to each canoe. How many canoes are used?



Note: Students may choose to model either as division or as multiplication. In the Concept Development, this problem provides a context for using a letter to represent the unknown.



Challenge above grade level learners by adding complexity to the Application Problem.

For example: Twenty-eight people lined up for canoes. Three people are assigned to each canoe. Create at least two solutions to make it possible for those people who don't make a threesome to go canoeing.

Concept Development (30 minutes)

Materials: (S) Personal white board

Problem 1: Use a letter to represent the unknown in multiplication.

- (Show a student's tape diagram and equation for the Application Problem, or use the example work above.) This is Student A's work on the Application Problem. What do the question marks in her work represent?
- S: The unknown. \rightarrow The number of canoes that are used.
- T: We can use a letter to represent the unknown value instead of a question mark. For this problem, we might choose letter c to help us express that the unknown stands for how many canoes are used in the problem. How can using a letter to express the unknown value change the way we model and solve?



Clarify unknowns for English language learners and others by pre-teaching using a few simple equations with letters, such as 2 + 2 = h; h = 4. Or, use the Familiar Facts fluency in Lesson 4.



- There will be c's where the question marks were on the tape diagram and in the equation. I don't think it changes the way you solve though.
- Let's confirm your thinking. On your personal white board, solve the Application Problem using the letter c to express the unknown on your model and in your equation. Solve, and then compare with your work on the Application Problem.
- S: (Solve and compare; possible work to the right.)
- T: In a complete sentence, what is the value of c?
- S: The value of c is 8.
- T: How many canoes do the people use?
- The people use 8 canoes.



CX3 = 24 C= 8

c canoes

The people use & canoes.



Lesson 3:

Multiply and divide with familiar facts using a letter to represent the unknown.



Problem 2: Use a letter to represent the unknown in division.

Project or show the following problem: Twenty-one students are grouped in threes to go on a field trip. How many groups of students are there?

- T: Read the problem with your partner. Then, whisper what the unknown represents.
- S: (Read problem.) The unknown represents the number of groups.
- T: Before we solve, talk with your partner about which letter you might choose to express the unknown on your model and in your equation.
- S: We could use s for students. \rightarrow I think n reminds me that we are looking for the number of groups. $\rightarrow g$ is best because it stands for *groups*.
- T: Model the problem, and write an equation to solve. Let's use the letter *q* to express the unknown.
- S: (Model and write $21 \div 3 = g$.)
- T: In a complete sentence, tell the value of g.
- S: The value of g is 7.
- T: How many groups of students are there?
- S: There are 7 groups of students.

Continue with the following suggested sequence to show unknowns in various positions:

- \blacksquare 24 = 4 × r
- $5 = 50 \div m$
- $27 \div b = 3$
- $d \div 6 = 3$





This lesson intentionally uses known facts from Module 1. Ideally, students are fairly automatic with these facts so that the focus stays on naming the unknown, represented by the letter, rather than on performing the calculation.

Call attention to how the unknown is written, for example, n = 14. Students should emulate this in their work

Depending on time, extend the lesson by assigning each student (or pair of students) a letter of the alphabet. Task them with writing a simple word problem in which their assigned letter represents the unknown. They first solve their own problem and then exchange with another student to solve a new one.

Problem Set (10 minutes)

Students should do their personal best to complete the Problem Set within the allotted 10 minutes. For some classes, it may be appropriate to modify the assignment by specifying which problems they work on first. Some problems do not specify a method for solving. Students should solve these problems using the RDW approach used for Application Problems.



Lesson 3:

Multiply and divide with familiar facts using a letter to represent the unknown.



Student Debrief (10 minutes)

Lesson Objective: Multiply and divide with familiar facts using a letter to represent the unknown.

The Student Debrief is intended to invite reflection and active processing of the total lesson experience.

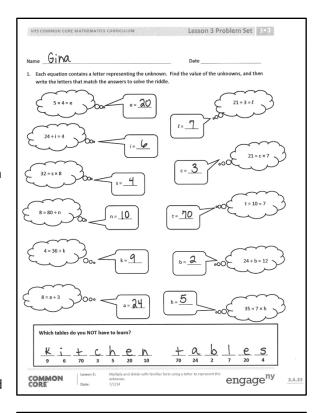
Invite students to review their solutions for the Problem Set. They should check work by comparing answers with a partner before going over answers as a class. Look for misconceptions or misunderstandings that can be addressed in the Debrief. Guide students in a conversation to debrief the Problem Set and process the lesson.


Any combination of the questions below may be used to lead the discussion.

- Explain to your partner how you solved Problem 3. (Review division as both an unknown factor and an equal groups problem.)
- Tell your partner the steps you took to model and solve Problem 4. (This problem likely posed the greatest challenge.)
- Why is using a letter to represent the unknown more helpful than using a question mark?

Exit Ticket (3 minutes)

After the Student Debrief, instruct students to complete the Exit Ticket. A review of their work will help with assessing students' understanding of the concepts that were presented in today's lesson and planning more effectively for future lessons. The questions may be read aloud to the students.







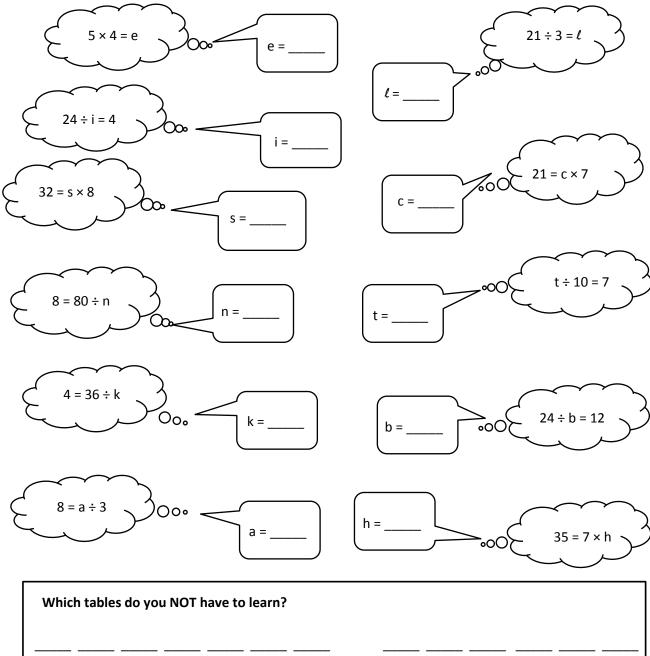
Lesson 3:

Multiply and divide with familiar facts using a letter to represent the unknown.



Date Name

1. Each equation contains a letter representing the unknown. Find the value of the unknowns, and then write the letters that match the answers to solve the riddle.



9 6 70 3 5 20 10 70 24 2 20 4

Lesson 3:

Multiply and divide with familiar facts using a letter to represent the unknown.



- 2. Lonna buys 3 t-shirts for \$8 each.
 - a. What is the total amount Lonna spends on 3 t-shirts? Use the letter m to represent the total amount of money Lonna spends, and then solve the problem.

b. If Lonna hands the cashier 3 ten dollar bills, how much change will she receive? Use the letter c in an equation to represent the change, and then find the value of c.



Lesson 3:

Multiply and divide with familiar facts using a letter to represent the unknown.



3. Miss Potts used a total of 28 cups of flour to bake some bread. She used 4 cups of flour for each loaf of bread. How many loaves of bread did she bake? Represent the problem using multiplication and division sentences and a letter for the unknown. Then, solve the problem.

__×____=__ ____÷ ____ = ____

4. At a table tennis tournament, two games went on for a total of 32 minutes. One game took 12 minutes longer than the other. How long did it take to complete each game? Use letters to represent the unknowns. Solve the problem.



Lesson 3:

Multiply and divide with familiar facts using a letter to represent the unknown.



Name	Date	

Find the value of the unknown in Problems 1–4.

- 1. $z = 5 \times 9$ z = _____
- 2. $30 \div 6 = v$ v = ____
- 3. $8 \times w = 24$ w = ____
- 4. $y \div 4 = 7$ y = _____
- 5. Mr. Strand waters his rose bushes for a total of 15 minutes. He waters each rose bush for 3 minutes. How many rose bushes does Mr. Strand water? Represent the problem using multiplication and division sentences and a letter for the unknown. Then, solve the problem.

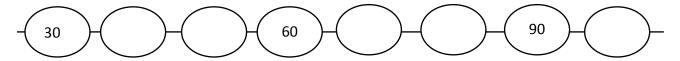
×	 =	
÷	=	
·	 _	





Name _____ Date ____

1. a. Complete the pattern.



b. Find the value of the unknown.

$$10 \times 2 = d$$

$$10 \times 6 = w$$

$$3 \times 10 = e$$

$$10 \times 7 = n$$

$$f = 4 \times 10$$

$$g = 8 \times 10$$

2. Each equation contains a letter representing the unknown. Find the value of the unknown.

8 ÷ 2 = n	n =
3 × a = 12	a =
p × 8 = 40	p =
18 ÷ 6 = c	c =
d × 4= 24	d =
h ÷ 7 = 5	h =
6 × 3 = f	f =
32 ÷ y = 4	y =

- 3. Pedro buys 4 books at the fair for \$7 each.
 - a. What is the total amount Pedro spends on 4 books? Use the letter b to represent the total amount Pedro spends, and then solve the problem.

b. Pedro hands the cashier 3 ten dollar bills. How much change will he receive? Write an equation to solve. Use the letter *c* to represent the unknown.

4. On field day, the first-grade dash is 25 meters long. The third-grade dash is twice the distance of the first-grade dash. How long is the third-grade dash? Use a letter to represent the unknown and solve.



Lesson 3:

Multiply and divide with familiar facts using a letter to represent the unknown.

