# Lesson 9

Objective: Find related multiplication facts by adding and subtracting equal groups in array models.

## **Suggested Lesson Structure**

Total Time	(60 minutes)
Student Debrief	(10 minutes)
Concept Development	(35 minutes)
Fluency Practice	(15 minutes)

# Fluency Practice (15 minutes)

- Multiply by 2 Pattern Sheet 3.OA.7 (8 minutes)
- Group Counting **3.0A.1** (3 minutes)
- Forms of Multiplication 3.OA.1 (4 minutes)

# Multiply by 2 Pattern Sheet (8 minutes)

Materials: (S) Multiply by 2 (1–5) (Pattern Sheet)

Note: This activity builds fluency with multiplication facts using units of 2. It works toward students knowing from memory all products of two one-digit numbers.


- T: (Write  $5 \times 2 =$  \_\_\_\_\_.) Let's skip-count by twos to find the answer. (Count with fingers to 5 as students count. Record skip-count on the board.)
- S: 2, 4, 6, 8, 10.
- T: (Circle 10 and write  $5 \times 2 = 10$  above it. Write  $3 \times 2 =$ \_\_\_\_.) Let's skip-count up by twos again. (Count with fingers to 3 as students count.)
- S: 2, 4, 6.
- T: Let's see how we can skip-count down to find the answer, too. Start at 10 with 5 fingers, 1 for each two. (Count down with your fingers as students say numbers.)
- S: 10 (5 fingers), 8 (4 fingers), 6 (3 fingers).

Repeat the process for  $4 \times 2$ .

T: Let's practice multiplying by 2.



Find related multiplication facts by adding and subtracting equal groups in array models.



#### **Directions for Administration of Multiply-By Pattern Sheet**

- Distribute Multiply-By Pattern Sheet.
- Allow a maximum of 2 minutes for students to complete as many problems as possible.
- Direct students to work left to right across the page.
- Encourage skip-counting strategies to solve unknown facts.

#### Group Counting (3 minutes)

Note: Group counting reviews interpreting multiplication as repeated addition. Counting by threes and fours in this activity supports work with units of 3 in this topic and anticipates work using units of 4 in Topic E.

- T: Let's count by threes. (Direct students to count forward and backward to 30, emphasizing the transition from 18 to 21.)
- T: Let's count by fours. (Direct students to count forward and backward to 24, emphasizing the 16 to 20 transition.)

#### Forms of Multiplication (4 minutes)

Materials: (S) Personal white board

Note: Students directly relate repeated addition to multiplication in preparation for using the distributive property in this lesson.

- T: (Project a 3 × 5 array.) Represent this array as a repeated addition sentence using 5 as the size of the groups.
- S: (Write 5 + 5 + 5 = 15.)
- T: (Project a 3 × 4 array. Write \_\_\_\_\_ fours = \_\_\_\_\_.) Complete the equation on your personal white board.
- S: (Write 3 fours = 12.)
- T: (Project a 7 × 2 array.) Write two multiplication sentences for 7 groups of 2.
- S: (Write  $7 \times 2 = 14$  and  $2 \times 7 = 14$ .)
- T: (Project a  $6 \times 3$  array. Write  $18 = 6 \times$ \_\_\_\_) Complete the equation on your personal white board.
- S: (Write  $18 = 6 \times 3$ .)
- T: (Project a 5 × 3 array. Write 5 threes = \_\_\_\_.) Complete the equation on your personal white board.
- S: (Write 5 threes = 15.)
- T: (Add one more group of 3 to the array. Write 5 threes + 1 three = threes = ones.) Complete the equation on your personal white board.
- S: (Write 5 threes + 1 three = 6 threes = 18 ones.)





Lesson 9:

# **Concept Development (35 minutes)**

Materials: (S) Personal white board, threes array no fill (Template) (pictured on the right), blank paper

# Problem 1: Add two known smaller facts to solve an unknown larger fact.

- T: Slip the template into your board. Cover part of the array with blank paper to show 5 rows of 3. Draw a box around the uncovered array. Write and solve a multiplication sentence to describe it.
- S: (Cover, then box array, and write  $5 \times 3 = 15$ .)
- T: Move the paper so the array shows  $7 \times 3$ . Shade the rows you added.
- S: (Shade 2 rows.)
- T: Write and solve a multiplication sentence to describe the shaded part of your array.
- S: (Write 2 × 3 = 6.)
- T: How many threes are in  $5 \times 3$ ?
- S: 5 threes.
- T: How many threes did you add to  $5 \times 3$  to make the array show  $7 \times 3$ ?
- S: 2 threes.
- T: (Write 7 threes = 5 threes + 2 threes.) So, 7 threes equals 5 threes plus 2 threes.
- T: (Write  $7 \times 3 = 5 \times 3 + 2 \times 3$  as shown to the right.) Do you agree or disagree?
- S: I agree. That's just adding the two parts of the array together. → 7 rows of three is the same as 5 rows of three plus 2 rows of three.
- T: We already wrote totals for the two parts of our array. Let's add those to find the total for the whole array. What is the total of  $5 \times 3$ ?
- S: 15.
- T: (Write 15 +on the board.) What is the total of  $2 \times 3$ ?
- S: 6.
- T: (Add to the board so the equation reads \_\_\_\_\_ = 15 + 6.) Say the total at the signal. (Signal.)


groups in array models.

Find related multiplication facts by adding and subtracting equal

This work is licensed under a

S: 21.

EUREKA



## NOTES ON MULTIPLE MEANS OF REPRESENTATION:


Decomposing this way naturally relates to the part–whole relationship that students studied in Grades K–2. The vignette implies the relationship, but a more formal connection to prior knowledge may be appropriate for some classes.

#### Sample Teacher Board

7 threes = 5 threes	s + 2 threes
7×3= 5×3	+ 2×3
21 = 15	+ 6



Creative Commons Attribution-NonCommercial-ShareAlike 3.0 Unported License.



Lesson 9 3•1

Provide students with another example. Have them use the template to add the totals of  $4 \times 3$  and  $4 \times 3$  to find the answer to  $8 \times 3$ . Teach them to double the total for  $4 \times 3$ .

- T: Explain how we added to find  $7 \times 3 = 21$  and  $8 \times 3 = 24$ .
- S: We added the totals of smaller facts together to find the whole. → We used two facts we already knew to find one we didn't know.

# Problem 2: Subtract two known smaller facts to solve an unknown larger fact.

- T: Draw a box around an array that shows 9 × 3. Notice that 9 × 3 is very close to 10 × 3. 10 × 3 is easier to solve because we can count by tens to get the total. Let's do that now.
- S: 10, 20, 30.
- T: Let's use  $10 \times 3 = 30$  to help us solve  $9 \times 3$ .
- T: Use your finger to trace 10 threes.
- T: What should we subtract to show 9 threes instead?
- S: 1 three!
- T: (Write 10 threes 1 three = \_\_\_\_\_ on the board.) 10 threes equals?
- S: 30.
- T: 30 3 equals?
- S: 27.

Provide another example. Have students subtract to find the answer to  $8 \times 3$ .  $10 \times 3$  is the basic fact, so the subtraction to find  $8 \times 3$  is 30 - 6.

- T: Tell your partner how we used  $10 \times 3$  to help us find the answer to  $9 \times 3$  and  $8 \times 3$ .
- S: (Discuss.)

## Problem Set (10 minutes)



#### NOTES ON MULTIPLE MEANS OF ENGAGEMENT:

The second example for subtraction  $(8 \times 3)$  is intentionally the same as the second example for addition. Solving the same problem in two ways provides an opportunity for students to compare the strategies. Ask students who benefit from a challenge to analyze the strategies independently or in pairs, and then present their thinking to others during the Debrief.



Introduce the word *distribute* into everyday classroom language. This will help with students' understanding of the distributive property, which is formally introduced in Lesson 16.

For example, "Paper monitors, please distribute the papers to the class."

Students should do their personal best to complete the Problem Set within the allotted 10 minutes. For some classes, it may be appropriate to modify the assignment by specifying which problems they work on first. Some problems do not specify a method for solving. Students should solve these problems using the RDW approach used for Application Problems.



Lesson 9:

Find related multiplication facts by adding and subtracting equal groups in array models.



118

CCC) BY-NC-SA Creative Commons Attribution-NonCommercial-ShareAlike 3.0 Unported License.

## **Student Debrief (10 minutes)**

**Lesson Objective:** Find related multiplication facts by adding and subtracting equal groups in array models.

The Student Debrief is intended to invite reflection and active processing of the total lesson experience.

Invite students to review their solutions for the Problem Set. They should check work by comparing answers with a partner before going over answers as a class. Look for misconceptions or misunderstandings that can be addressed in the Debrief. Guide students in a conversation to debrief the Problem Set and process the lesson.

Any combination of the questions below may be used to lead the discussion.

- Review the strategy of adding and subtracting the totals of known "easy" facts for solving unknown facts.
- Differentiate between when to apply addition or subtraction through analysis of the example 8 × 3 from the Concept Development. (Students solved 8 × 3 using both addition and subtraction.) Ask students to apply the strategy to solve 8 × 4.

#### Exit Ticket (3 minutes)

After the Student Debrief, instruct students to complete the Exit Ticket. A review of their work will help with assessing students' understanding of the concepts that were presented in today's lesson and planning more effectively for future lessons. The questions may be read aloud to the students.

Name Gina		late	
<ol> <li>The team organizes soccer balls in equations to describe the total arr</li> </ol>	to 2 rows of 5. The coach adds 3 ro ay.		the
	$2 \text{ fives } + \frac{3}{5} = \frac{25}{5}$ 2 fives $+ \frac{3}{5} \text{ fives } = \frac{5}{5}$	_ fives	
2. 7×2= <u>14</u>	3, 9×2		
	0		
	Ł		20
10 + 4 = <u>14</u> 7 × 2 = 14			
			2
		20 - <u>2</u> = 9 × 2 = <u>1</u> 8	
COMMON Lesson 9:	nd related multiplication facts by adding and sub	engage	

Lesson 9

<ul> <li>Matthew organizes his baseball cards in 4 rows of 3.</li> <li>a. Draw an array that represents Matthew's cards using an x to show each card.</li> <li>X X X</li> <li>X X</li> <li>X X</li> <li>0 0</li> <li>0</li> <li>b. Solve the equation to find Matthew's total number of cards. 4 × 3 = <u>12</u></li> </ul>	
a. Draw an array that represents Matthew's cards using an x to show each card. X X X X X X X	
X X X X X X X X X X X X X X X O O O	
X X X X X X X X X 0 0 0 0 0 0	
X X X X X X 0 0 0	
000	
000	
b. Solve the equation to find Matthew's total number of cards. $4 \times 3 = 12$	
5. Matthew adds 2 more rows. Use circles to show his new cards on the array in Problem 4(a).	
a. Write and solve a multiplication equation to represent the circles you added to the array.	
<u>2 ×3= 6</u>	
b. Add the totals from the equations in Problems 4(b) and 5(a) to find Matthew's total cards.	
<u>12</u> + <u>6</u> = 18	
c. Write the multiplication equation that shows Matthew's total number of cards.	
<u>6</u> × <u>3</u> = 18	
COMMON CORE Date: Find related multiplication facts by adding and subtracting equal groups in array models.	re <sup>ny</sup> 1.C.32
EXCIPTION CONTRACTOR STATE STATE STATE     EXCIPTION CONTRACTOR STATE     EXCIPTION CONTRACTOR STATE     EXCIPTION AND ADDRESS AND     EXCIPTION     EX	9-



Lesson 9:

Find related multiplication facts by adding and subtracting equal groups in array models.



Lesson 9 Pattern Sheet 3•1

Multiply.

Multiply.			
2 x 1 =	2 x 2 =	2 x 3 =	2 x 4 =
2 x 5 =	2 x 1 =	2 x 2 =	2 x 1 =
2 x 3 =	2 x 1 =	2 x 4 =	2 x 1 =
2 x 5 =	2 x 1 =	2 x 2 =	2 x 3 =
2 x 2 =	2 x 4 =	2 x 2 =	2 x 5 =
2 x 2 =	2 x 1 =	2 x 2 =	2 x 3 =
2 x 1 =	2 x 3 =	2 x 2 =	2 x 3 =
2 x 4 =	2 x 3 =	2 x 5 =	2 x 3 =
2 x 4 =	2 x 1 =	2 x 4 =	2 x 2 =
2 x 4 =	2 x 3 =	2 x 4 =	2 x 5 =
2 x 4 =	2 x 5 =	2 x 1 =	2 x 5 =
2 x 2 =	2 x 5 =	2 x 3 =	2 x 5 =
2 x 4 =	2 x 2 =	2 x 4 =	2 x 3 =
2 x 5 =	_ 2 x 3 =	2 x 2 =	2 x 4 =
2 x 3 =	_ 2 x 5 =	2 x 2 =	2 x 4 =
multiply by 2 (1–5)	_		

EUREKA MATH

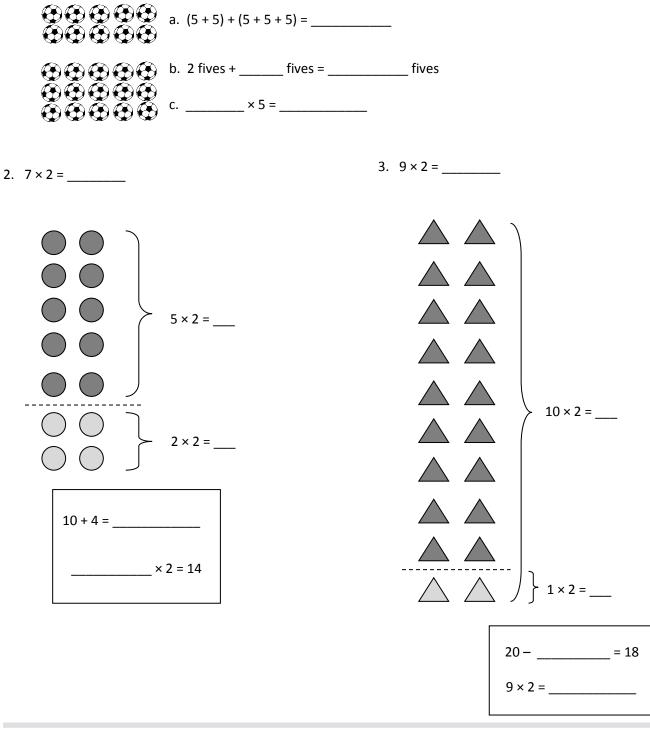
Lesson 9:

Find related multiplication facts by adding and subtracting equal groups in array models.



Date Name \_\_\_\_\_

1. The team organizes soccer balls into 2 rows of 5. The coach adds 3 rows of 5 soccer balls. Complete the equations to describe the total array.





Find related multiplication facts by adding and subtracting equal groups in array models.

engage

- 4. Matthew organizes his baseball cards in 4 rows of 3.
  - a. Draw an array that represents Matthew's cards using an x to show each card.

- b. Solve the equation to find Matthew's total number of cards. 4 × 3 = \_\_\_\_\_
- 5. Matthew adds 2 more rows. Use circles to show his new cards on the array in Problem 4(a).
  - a. Write and solve a multiplication equation to represent the circles you added to the array.

\_\_\_\_\_×3 = \_\_\_\_\_

b. Add the totals from the equations in Problems 4(b) and 5(a) to find Matthew's total cards.

\_\_\_\_\_+ \_\_\_\_ = 18

c. Write the multiplication equation that shows Matthew's total number of cards.

\_\_\_\_\_×\_\_\_\_= 18



Lesson 9:

Find related multiplication facts by adding and subtracting equal groups in array models.

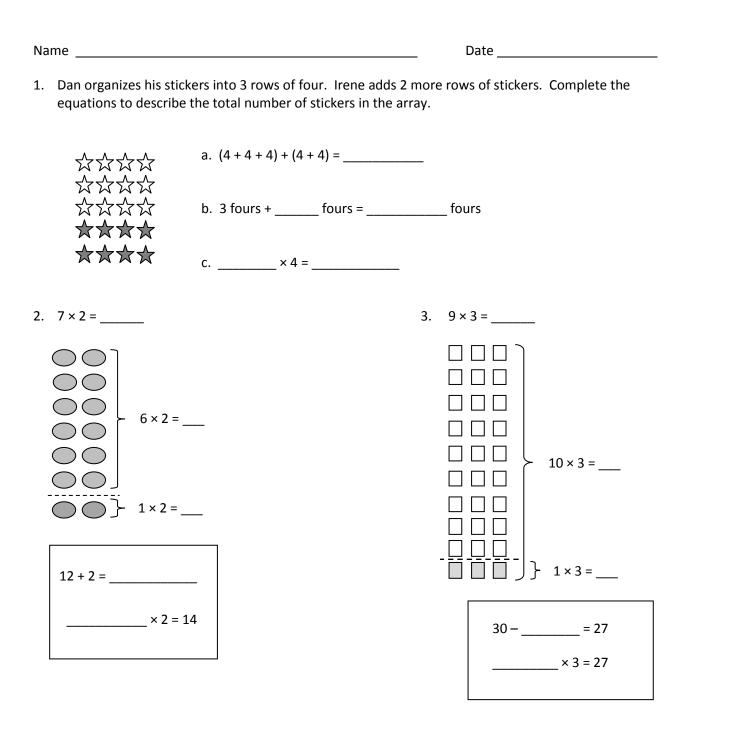


Name	Date
$\bigcirc \bigcirc$	1. Mrs. Stern roasts cloves of garlic. She places 10 rows of two cloves on a baking sheet.
$\bigcirc \bigcirc$	Write an equation to describe the number of cloves Mrs. Stern bakes.
$\bigcirc \bigcirc$	×=
$\bigcirc \bigcirc$	2. When the garlic is roasted, Mrs. Stern uses some for a recipe. There are 2 rows of two
$\bigcirc \bigcirc$	garlic cloves left on the pan.
$\bigcirc \bigcirc$	a. Complete the equation below to show how many garlic cloves Mrs. Stern uses.
$\bigcirc \bigcirc$	twos –twos =twos
$\bigcirc \bigcirc$	b. 20 – = 16
$\bigcirc \bigcirc$	
$\bigcirc \bigcirc$	c. Write an equation to describe the number of garlic cloves Mrs. Stern uses.
	×2 =



Find related multiplication facts by adding and subtracting equal groups in array models.







Lesson 9:

Find related multiplication facts by adding and subtracting equal groups in array models.



- 4. Franklin collects stickers. He organizes his stickers in 5 rows of four.
  - a. Draw an array to represent Franklin's stickers. Use an x to show each sticker.

b. Solve the equation to find Franklin's total number of stickers. 5 × 4 = \_\_\_\_\_

- 5. Franklin adds 2 more rows. Use circles to show his new stickers on the array in Problem 4(a).
  - a. Write and solve an equation to represent the circles you added to the array.

\_\_\_\_\_×4 = \_\_\_\_\_

b. Complete the equation to show how you add the totals of 2 multiplication facts to find Franklin's total number of stickers.

\_\_\_\_\_+ \_\_\_\_ = 28

c. Complete the unknown to show Franklin's total number of stickers.


\_\_\_\_\_×4 = 28



Lesson 9:

Find related multiplication facts by adding and subtracting equal groups in array models.





threes array no fill

**EUREKA** MATH

Lesson 9:

Find related multiplication facts by adding and subtracting equal groups in array models.



126

This work is derived from Eureka Math <sup>™</sup> and licensed by Great Minds. ©2015-Great Minds. eureka math.org This file derived from G3-M1-TE-1.3.0-06.2015